



ANNUAL REPORT ON FY 2019/20 DIVIDEND



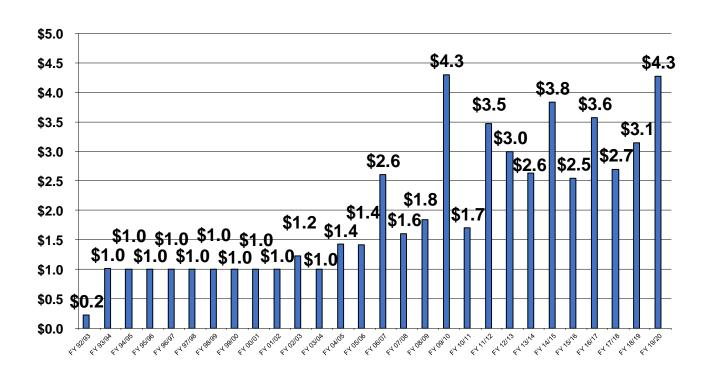
FY 2018/19 Dividend

- **\$ 1,700,000 = City Policy Minimum**
- + 2,577,329 = From FY19 Performance
- **\$ 4,277,329 = Total Dividend for FY20**
- 2,500,000 = FY20 Original Budget
- **\$+ 1,777,329 = FY20 Budget Adjustment**



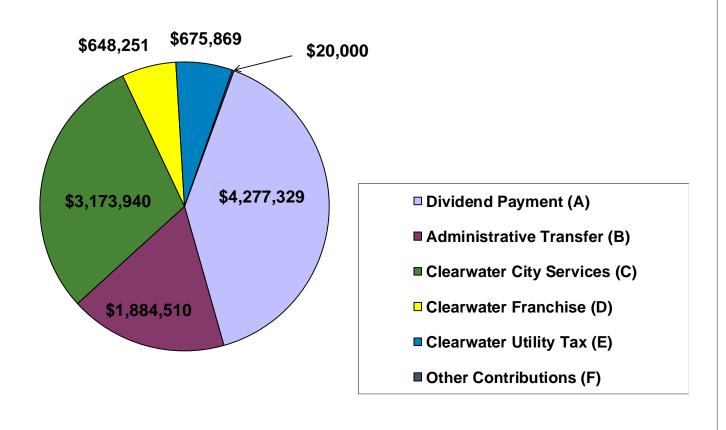
Gas System Returns To City

HISTORICAL DIVIDEND PAYMENTS TO CITY (\$Millions)



Gas Transfer Payments to City

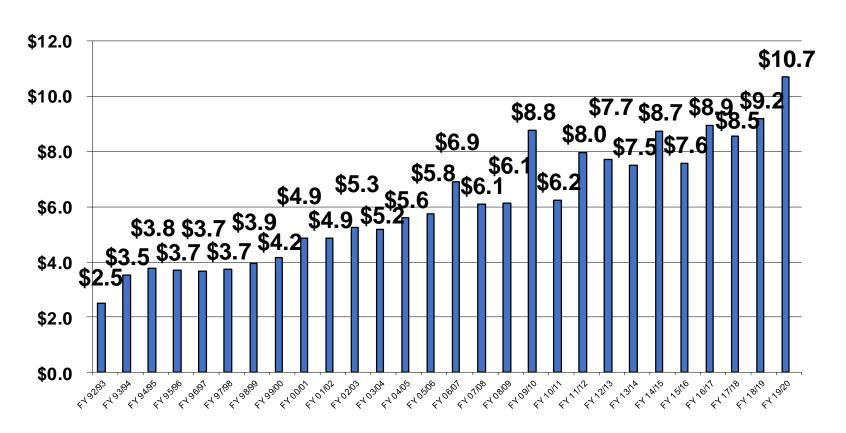
Projected FY 19/20 Total = \$10,679,899





Gas System Returns To City

HISTORICAL TRANSFER PAYMENTS TO CITY (\$Millions)



Request for Use of Excess Dividend

- **\$ 1,777,329 = FY20 Budget Adjustment**
 - 250,000 = CNEP Contribution
- \$ 1,527,329 = FY20 Remaining Added

 Dividend Funds

Request for Use of Excess Dividend

Clearwater Neighborhood Expansion Program (CNEP) Summary:

- Approved by Council in 2007 (13 years)
- Provides up to 300 feet of Gas Main/Customer
- Funded 536 New Customers thru March 2020
- Expended \$1.45 Million (\$2,700 / average customer)
- This will Fund about 170 More Customers +
 40 from Remaining Funds = 210 More Customers





ANNUAL REPORT ON FY 2019/20 DIVIDEND