



## ANNUAL DIVIDEND PAYMENT TO CITY GENERAL FUND



#### **OVERVIEW**

- \* ESTABLISHED IN 1924
- \* MANUFACTURED GAS UNTIL 1959
- \* 330 SQUARE MILE TERRITORY
- \* 1,100 MILES OF GAS MAINS
- \* SERVE 20 CITIES & 2 COUNTIES
- **\* 32,000 CUSTOMERS**



## GS REVENUES (FY23)

* SALE OF GAS:	\$39.7M
* APPLIANCE SALES:	\$1.3M
* INSTALLATION:	\$1.9M
* CNG VEHICLE FUELING:	\$750K
* SERVICE & REPAIR:	\$730K
*FRANCHISE FEES:	\$1.4M
*TAXES	\$846K
* OTHER	\$550K
TOTAL REVENUES:	\$47.2M



### FY 2024 Dividend

\$8,690,876 = NET PROFITS (FY23)

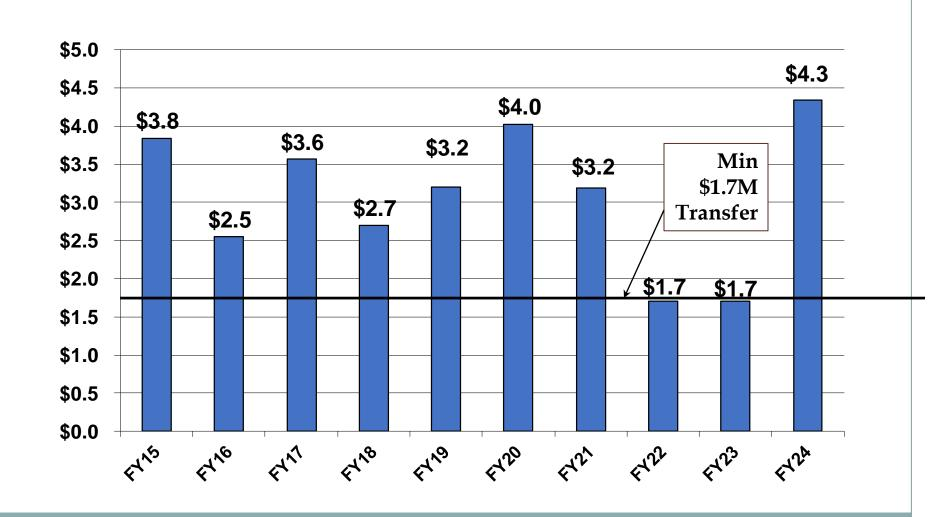
\$4,345,438 = DIVIDEND PAYMENT

-\$1,700,000 = COUNCIL POLICY (MIN)

\$2,645,438 EXCESS DIVIDEND PAYMENT TO GENERAL FUND

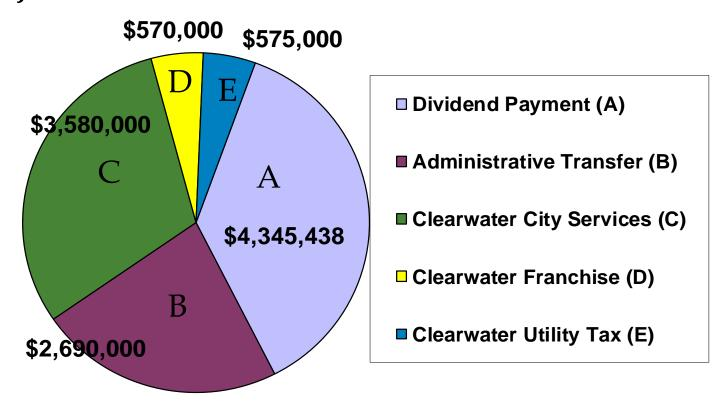



## Historical Dividend Payments To City (\$Millions)



## Gas Transfer Payments to City

Projected FY 2024 Total = \$11,760,438







### **QUESTIONS?**

# ANNUAL DIVIDEND PAYMENT TO CITY GENERAL FUND